Waukesha 15 Positive Displacement Pump	
Mfg: Waukesha	Model: 015
Stock No: DBBP185421.15	Serial No: 265195 00

Waukesha Positive Displacement Pump. Model: 15. S/N: 265195 00. Flow rate for new pump is 9 gpm with required horsepower and pressure. Discuss with salesperson your process and product to determine if this refurbished pump should handle your specific duty. (2) 3-1/4 in. rotors. Allen Bradley start/stop switch. Reeves motor drive: 1-1/2 hp, 9.3 ratio, 452 max output speed and 50 minimum. Reliance Electric motor: 2 hp, 1725 rpm, 208-230/460-480 volts, 6.4-6.4/3.2-3.4 amps, 60 Hz, 3 phase. (1) 1-1/2 in. S-line inlet. (1) 1-1/2 in. S-line outlet. Overall dimensions: 3 ft. 8-1/2 in. L. x 1 ft. 3-1/4 in. W. x 4 ft. 3 in. H.





























































Dodge	ADJUS	REEVES
IDENT. NO.		H.R.
SIZE D_22	ASSEM.	Charles and the second
OUTPUT SPEEDS R.P.M.	TYPE	
MAX. 452	GEAR RAT	110
MIN. OU	BELT	
SPECIFY IDENT. NO. AND SIZE WH REEVES PRODUCTS PLANT COLUMBUS, INDIANA 47201	EN ORDERIN	MADE IN U.S.A.
Rockwell Automation Dodge/Greenville S	CUSA.	605021-48-58





