

Waukesha Model 30 Positive Displacement Pump		
Mfg: Waukesha	Model: 30	
Stock No: AMXG01.12	Serial No: 134803	


Waukesha Positive Displacement Pump. Model 30. S/N: 134803. Ports: 1 $\frac{1}{2}$ in. S-line fittings. Flow rate for a new pump is 36 gpm at max rpm of 600. Discuss with salesperson your process and product to determine if this pump should handle your specific duty. Pump currently has O-ring seals. Drive and pump seals can be changed to suit your application. Sterling Electric motor: 3 hp, 1730 rpm, 230/460 V, 8.4/4.2 amps, 60 Hz, 3 phase. Output rpm of drive: 300. Overall dimensions: 3 ft. 3 in. L x 1 ft. 2 in. W x 3 ft. 4 in. H.










































READ AND UNDERSTAND OPERATION AND MAINTENANCE MANUAL BEFORE OPERATION DELAVAN, WI U.S.A.



Silling Silling	Erling Ctric, inc.	
a h ser the	224 FRAME	1627-23 ,
H.P. 3	F/L MOTOR	1780 8
R.P.M. 280	GEAR	3.8
OLTS 220/480	ENCL. T.L.	TYPE TEFT
13 3. 21 G	PHASE 3	S.F. 1.15
LIE COM	HERTZ	CLASS INS
	DESIGN E	MAX CODE
MANUFAC	TURED BY STERLING E	LECTRIC, INC.