2002 Moody Sanitary Centrifugal Pump			
Mfg: Moody	Model:		
Stock No: CPSS2.8	Serial No: MPP01014		

2002 Moody Sanitary Centrifugal Pump. S/N: MPP01014. Size: 3 x 2. Impeller diameter: 6 in. Flow rate for new pump is 90 gpm with required horsepower and pressure. Discuss with salesperson your process and product to determine if this pump should handle your specific duty. Brook electric motor, 3 Hp, 3420 Rpm, 230/460 V, 7.60/3.80 A, 60 Hz, 3 phase. Inlet: (1) 3 in. dia. S-line fitting. Outlet: (1) 2 in. dia. S-line fitting. Overall dimensions: 2 ft. 4 in. L x 1 ft. 1/2 in. W x 1 ft. 4 in. H.























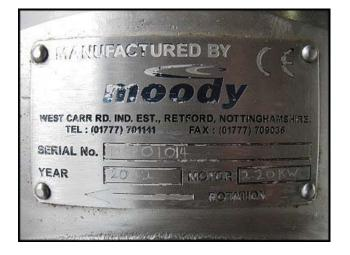












				TO.
		wensys Cro	ook ompton	EFF
TYP M-DASOLN-D	J391631		YR	
H250 DUTY	Hz60	S1	All States	100
kii	W 2.20	1222	Personal an	_62.0
Y V	V 230 / 460		CITE IN THE	100
CE A	A 7.60	3.80	Contraction of the second	- Aler
and a limin	1/min 342	C	4000 m	33
AC NOTOR UC 50034 HUDDEN	TC RISE 8	U K DIAG	155 10	1140
Caracter average hopped			Statement of the Party of the	
			-	