| Unused 2007 Southbend Steammaster® Dual Stainless Steel Tilting Jacketed Kettles |                            |  |
|--|----------------------------|--|
| Mfg: Southbend   | Model: GMT-S-6S            |  |
| Stock No: CRCK30.20  | Serial No: 75746-10CC-4480 |  |

Unused 2007 SteamMaster® Dual Stainless Steel Tilting Kettles. Model: GMT-S-6S. Serial No: 75746-10CC-4480. Approximate capacity: 6 gallons per kettle. Kettle model DC-6. Serial no(s). 5292-10CC-4973/5292-10CC-4982. Natl. BD(s). 53868/ 53877. MAWP 50 psi at 298°F. MDMT 32°F at 50 psi. BTU/Hr. total: 140,000. 120V, 1.5 amps, 60 Hz, 1 phase. This unit has two, partially jacketed internally gauged kettles, operates on natural gas and has options for the kettles that include: lift-off covers and liftout basket strainers and removable splash guard grates. Other features include: hot and cold water faucet with separate sinks for each kettle. This unit was ordered for use in a hospital but never installed, and was only recently taken out of its shipping container for our photographs. Cabinet base is 32 in. high. Overall dimensions: 3 ft. L x 3 ft. 1/2 in. W x 5 ft. 6-1/2 in. H.







































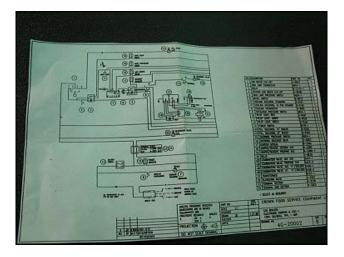




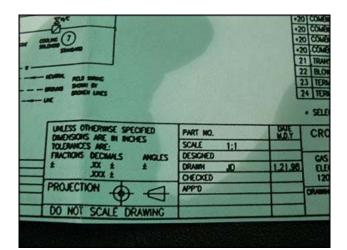








| (INV TOCSCRIPTICAL                     | PART NO. | TOPY   |
|--|----------|--------|
| I LOW MATER CLE-OFT                    | 4-9CA7 - | 1      |
| 3 HEAT LAST DEPARTUAL                  | 1874-1   | 1      |
| J RELAT                                | 8-3175-1 | 2      |
| 4 SECOND LOW WATER CUT-OFF             | 4-9080   |        |
| 5 HOH LANT PRESSURE SMITCH             | 4624-1   |        |
| & RESET SHELDE                         | 8-6012   | 10     |
| +7 COOLING SOLDHORD, STANDARD          | 0-5161   | 1      |
| +7 COOLING SOLENOD, 16 PAR STLANER     | 3-5162   | 100    |
| 8 COOLING THERMOSTAT                   | 4-1404   | 1      |
| 9 OPERATING PRESSURE SMITCH            | 4624-1   | 10.516 |
| 10 PLOT UGH, RED                       | 4-9107   | 3      |
| II PLOT LICHT, AMOOR                   | H-PLOS   | 1      |
| 12 PLOT LIGHT, GRODA                   | K-PLOA   | 1      |
| 13 POWER SWITCH                        | 9110-1   | 1.6    |
| +14 FILL SOLENOO, 14" BOLER            | 3-5161   | 110    |
| +14 FILL SOLDHORD, 24" BOILER          | U-5162   | 1      |
| 15 OVERRICE PRESSURE SWITCH            | 4424-1   | 100    |
| 16 OVERROE SOLDIOD WLVE                | 3-5263   |        |
| 17 KINTION MOOUN                       | 8-1362   |        |
| 18 KONTER/SONSOR MUTURAL CAS           | 0-1300   |        |
| IN KONTER/SENSOR, PROPINE CAS          | -        |        |
|  | 8-3360-1 |        |
| 19 RELICY                              | 4-R.55   |        |
| 20 CONSIMUTION WILVE, NAT. CAS         | 5447-1   |        |
| 20 COMBINATION WEVE, PROPANE CAS       | 5447-2   | 10     |
| 20 COMBINATION WALVE, NAT, 14 /200,000 | 5448-1   | UNE 11 |
| 20 COMERNATION WALVE, UP, 15/200,000   |          | 1      |
| 1 TRANSFORMER                          | 9123-1   | 1      |
| 2 BLONDOWN VALVE                       | 3-5567   | 10     |
| 3 TEPLANUL SECTION                     | H-2218   | 2      |
| ( TERMINA DIO SECTION                  | 4-22ES   | 1      |
| I TOWARDE DID SECTION                  | P-225    |        |







MFRS. SER. NO. 5292-1000

C.R.N. 017863.5