Waukesha 30 Positive Displacement Pump						
Mfg: Waukesha	Model: 30					
Stock No: DBBP185419.18	Serial No: 169196 95					

Waukesha Positive Displacement Pump. Model: 30. S/N: 169196 95. Flow rate for new pump is 36 gpm with required horsepower and pressure. Discuss with salesperson your process and product to determine if this refurbished pump should handle your specific duty. (2) 4-1/8 in. rotors. (1) 2-1/2 in. s-line inlet. (1) 2-1/2 in. s-line outlet. Explosion Proof Manual Starter Class 2510, Type MCR 3, Series A, 1 phase 115/230 and 460/575 volts. Reliance Electric Reeves Ultima: 3A4D size, 7.5 hp, 216 max and 27 min rpm output speeds. 17.1 gear ratio. Reliance Electric motor: 7.5 hp, 1755 rpm, 230/460 volts, 21.0/10.5 amps, 60 hz, and 3 phase. Overall dimensions: 4 ft. 5 in. L. x 1 ft. 5 in. W. x 3 ft. 5-1/2 in. H.





















EXPLOSION PROOF NAMENAL STARTER

D





























Waukesha Fluid Handling • A United Dominion Company	02-08
SERIAL NO.	MODEL
READ AND UNDERSTA OPERATION AND MAINTEI MANUAL BEFORE OPERA	NANCE
DELAVAN,WI U.S.A.	

50	AME D		TER @		STAND	And		Contract on the owner when
21010		p	B	the second se	ICATION NO. 1005 6 15	DV		1. NO. 1005L
HP	1.5	Iw	auter or	30/460	and the state of the second	T. Contraction	E 3	CODE H
RPM	1755				S.F. 1.15		40 %	A DESCRIPTION OF THE OWNER OWNER OF THE OWNER OWNER OF THE OWNER OWNER OF THE OWNER OWNE
ENCL	EFC	D		Automation in the second	NEMA NON 8	Contraction of the	HOTOR	143 LBS.
DRIVE D	- 35BCO	LICG.	SUA OPP BEAR		02JGG3DA	LOW	VOLIS	
USEABLE	ON 208	1 1 2	6.7 AMPS			14 T	3 10	14° 15° 16° 1
Real Cont	Section -				and a state of the	T1 12		1, 12, 13,





