
Waukesha 15 Positive Displacement Pump			
Mfg: Waukesha	Model: 015		
Stock No: DBBP185424.11	Serial No: 173027 95		

Waukesha Positive Displacement Pump. Model: 15. S/N: 173027 95. Flow rate for new pump is 9 gpm with required horsepower and pressure. Discuss with salesperson your process and product to determine if this refurbished pump should handle your specific duty. (2) 3-1/4 in. rotors. Square D manual motor starting switch. Reliance electric X-V Motor drive size: B122, Assembly: 105, Belt: 605036-29-C. H.P. 1-1/2, Output speeds rpm max: 300 and the minimal 33.3 Gear ratio: 14.0. Reliance electric motor: hp not specified. 1725 rpm, 230/460 volts, 6.8/3.4 amps, 60 HZ, 3 phase. (1) 1-1/2 in. s-line inlet. (1) 1-1/2 in. s-line outlet. Overall dimensions: 3 ft. 7 in. L. x 1 ft. 3-1/4 in. W. x 2 ft. 11 in. H.(ACN60).




























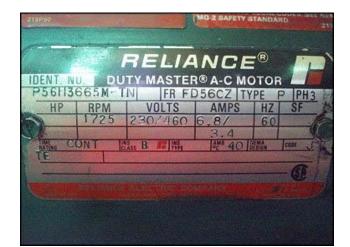














Lc	LASS	ZS IS TYP	I TO REAL PROPERTY AND INCOME.	ERIES M
FOR HAZARDOU	IS LOC.		DWER RATING	II GROUPS E.F.C
600 VAC MAX.	VOLTS A.C.	1 PHASE KRI & KRIH	3 PHASE KR2 & KR2H	(UL)
	115	Los	2	0
RES. KaulNG	200/230	2	71/2	LISTED IN CON
30A 250VAC 20A 600VAC	460/575	3	10	EO FOR HAZ LO
CAUTION: T DISCONNECT DE MUST BE TIGHT	VICE FROM	A SUPPLY CIRCL	AZARDOUS	ATMOSPHERES NING. ENCLOSUR
MADE IN USA		SQUARE	D/	60