
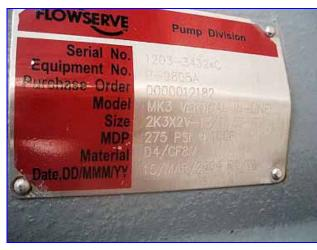
2004 Durco Vertical Ir	n-line Centrifugal Pump
Mfg:Durco	Model: MK3 Vertical In-line
Stock No.: DLEC035.8	Serial No.:1203-3432*C

2004 Durco Vertical In-line Centrifugal Pump. Model: MK3 Vertical In-line. S/N: 1203-3432*C. Size: 2K3X2V-13/1. P.O. No. 0000012182. Equipment No. P-9805A. Flow rate for new pump is 200 gpm with required horsepower and pressure. Discuss with salesperson your process and product to determine if this refurbished pump should handle your specific duty. Impeller diameter: 11 in. MAWP: 275 psi @ 100°F. Reliance Electric motor, 20 hp, 1750 rpm, 460 V, 24 amps, 60 Hz, 3 phase. Inlets/outlets: (2) 2 in. dia. flanged ports. Overall dimensions: 2 ft. 3 in. L x 2 ft. W x 5 ft. H. (ACN78)



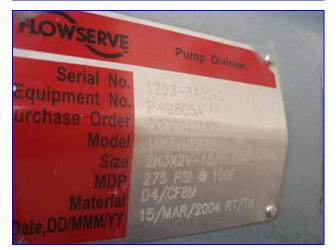












2557C P B 5525119 O1 C 4 CC HP 20 V/015 450 HZ 60 PHASE 3 CO RPM 1760 AUPS 24.0 ST 1.15 AVB 40°C COS ENCL TEFC CONT ESCRET: 84.4 MERCH 36 MISMINGTON 427.4 ESCRET: 81.4 MERCH 36 T1 T2 a, T MISMINGTON 427.4 ESCRET: 82.4 ASERT 36 T1 T2 a, T Strainer: 84 ASERT 36 ASERT 36 T1 T2 a, T		DUTY N	TRIC		VERE DU	H.C.	O
HP 20 VILIS 450 HZ 60 PHASE 3 000 RPM 1750 LUPS 24.0 SF.1.15 AVB 40°C 25 ENCL TEFC DVINC CONT 10000 10000 10000 10000 REMARKAGE 40.0 21.0 SF.1.15 AVB 40°C 25 36 REMARKAGE 40.0 SF.1.15 AVB 40°C 25 36 36 36 REMARKAGE 40.0 SF.1.15 AVB 40°C 25 36 36 36 REMARKAGE 40.0 SF.1.15 AVB 40°C 25 36 36 36 36 REMARKAGE 40.0 SF.1.15 AVB 40°C 25 36 36 36 36 REMARKAGE 40.0 SF.1.15 AVB 40°C 25 37 36 37 36 REMARKAGE 40.0 SF.1.15 AVB 40°C 35 37 37 37 37 37 37 37 37 37 37 37 37 37 37	25	1100			statements and it is not the	and share the second	L NO
ENCL TEFC DUTY CONT 12000 84.4 W223 36 19900 A224 EXPERIENCE ST 2 100 2011 10 12 12 12 12 12 12 12 12 12 12 12 12 12	HR	20	VOLIS N	The state of the s	Contract of the local division of the local		00
1000 200 92.4 201222 91.1 000 000 00.0 11 12 12 17 12	RP	1760		4.0	SF. 1.15		NSI GLA
B SEAR B" ASBOOLING LEVELS ASBOOLING	EN				Pactor Ba	A MOTOR MEICHT	36
	TE SEA					TI 12	N/2