

DOE / NRCan Model Information Inside

SM/SV Series

PRODUCT COOLERS

Technical Bulletin: SMSV_014_012522



DOE Evaporator Compliant Matrix

	SM / S	/ sv			
DEFROST TYPE	DUAL SPEED MOTORS	VARIABLE SPEED MOTORS			
AIR Glide Refrigerants*	X (Except SM*14A, SM*24A, SM*26A-0746, SM*27A-0811, SM*34A-1123 and 1243, SM*36A-1289, SM*37A-1402, SM*44A-1532 and 1829, SM*46A-1846)	х			
Non-Glide Refrigerants**	X (Units Available: SM*16A-0538 and 604, SM*17A-0585 and 0657, SM*27A-1296, and SM*47A-2581)	х			
ELECTRIC					
Glide Refrigerants *					
Coolers	X (Except SM*14E-0384, SM*24E-0759, SM*34E-1070, SM*36E-1225, SM*46E-1754)	X			
Freezers	X (Except ALL SV Models)	Х			
Non-Glide Refrigerants **					
Coolers	-	Х			
Freezers	-	Х			
HOT GAS					
Glide Refrigerants * Coolers	X (Except SM*14()-0384, SM*24()-0759, SM*34()-1070, SM*36()-1225, SM*46()-1754)	х			
Freezers	x	Х			
Non-Glide Refrigerants **					
Coolers	-	Х			
Freezers	-	Х			
VOLTAGES / PHASE (All 60 Hz)					
115/1	-	-			
208-230/1	-	-			
208-230/3	Х	X			
460/1	-	- ·			
460/3	X	X			
575/3 FAN CONTROLS	-	-			
RT-3*** - T-Stat	_	-			
RT-4*** - T-Stat with 0 to 10 V Power Supply	X 1	-			
R24V - Relay If Remote Board	-	-			
R24P**** - Relay If Remote Board	X 1	-			
VC4P - JC450 Plus Amplifier	-	-			
AMP1**** - Amplifier for Remote Controller	-	-			
VC4 - JC450 Loose	-	X 1			
VC4A, VC4B - JC450 Mounted with Transformer	-	X 1			
KE2 Therm	-	X 1			
Expansion Valves					
TEV	-	X ³			
Sporlan Stepper Valve	-	X ³			
Control Boards					
KE2 OEM Board	-	X			
Sensors					
Air Defrost - 3 Temp Sensors (1 Room, 2 Coils)	-	X 4			
Positive Defrost - 3 Temp Sensors (1 Room, 2 Coils)	-	X 4			
Options					
Remote Display (Stays within Six Feet of Board)	-	X 5			
Edge Manager (for Remote WiFi Access and Data Logging)	-	X ⁵			

X - Available

- * Glide Refrigerants (R-407A, R-407F, R-448A, R-449A, refer to I/O Manual for Others). Models in tables with '*' are not tied to this note.
- ** Non-Glide Refrigerants (R-404A, R-507A, refer to I/O Manual for Others)
- *** Room T-Stat Needs to be Separate from T-Stat Controlling Motors
- **** Includes 10 V Power Supply for Driving Fans to Low Speed
- ***** Amplifier Works with a Maximum of Six Motors
- ¹Only One Control May Be Selected
- ² Only on Multiple Fan Units Wired for Three Phase Operation
- ³Choose Only One Type of Expansion Valve
- Choose Only One Based Upon Either Air or Positive Defrost Requirements
- ⁵ More Than One Option Can Be Chosen



DOE / NRCan -

The SM series of evaporators are designed for long life with testing and options to meet efficiency required by DOE and NRCan regulations. SV models have longer air throw for application in larger freezer applications.



Photo on front cover shown with optional Long Throw Air Boosters

Standard Features

SM SERIES -

Ideal for Warehouse Coolers or Freezer with a Wide Range of Capacities

- Ruggedly constructed cabinets are installed pulled against the ceiling or with hanger rods sloped towards the drain connection on the end of the unit.
- Efficient draw-thru design with 30" diameter aluminum fan blades provide air throw of 60 feet.
- High efficiency 1 horsepower 3 phase motors operate fans at 850 RPM.
- Wide capacity range with coils with 4, 5, 6, or 7 fins per inch.
- Air defrost models for rooms operating above 34° F.
- Electric and hot gas defrost models for colder rooms and freezers.
- Mill galvanized drain pan and fan cabinet.
- Coated, corrosion-resistant wire fan guards.
- Insulated drain pan on electric and gas defrost models.
- Drain pan and fan cabinet end panels are hinged for easy access and cleaning.
- Factory-wired fans and defrost controls to convenient terminal strips for field connections.
- Adjustable defrost termination and fan delay thermostat installed with electric defrost.
- Coil constructed of heavy-wall copper tube and rippled full collar aluminum fins.
- Optimized circuiting for HFC and HFO refrigerants.
- Sealed and pressurized from the factory.

Optional Features and Accessories

- Variable Speed EC with brushless permanent magnet motor and panel mounted electronic drive.
- Installed thermostat and controller options for simple Dual Speed or Variable Speed EC fan control.
- Hot gas defrost models available with gas or electric pan heat.
- Coils circuited for fluids operating as a secondary coolant.
- Installed mechanical or electronic expansion valves.
- Liquid line solenoid valve installed or ship loose.
- Painted white or black housing and drain pans.
- Stainless-steel housing and drain pans in place of galvanized steel.
- Insulated drain pan on air defrost models.
- Copper fins or coil coating from Electrofin or Heresite.
- Long throw adapters increase air throw to 100 feet.

SV SERIES -

Designed to Deliver Low Temperature Air at High Velocity in Freezers

- Ruggedly constructed cabinets are installed pulled against the ceiling or with hanger rods sloped towards the drain connection on the end of the unit.
- Efficient draw-thru design with 30" diameter aluminum fan blades provide air throw of 80 feet.
- High efficiency 1-1/2 horsepower 3 phase motors operating fans at 1140 RPM.
- Wide capacity range with coils with 4, 5, or 6 fins per inch.
- Electric and hot gas defrost models for low temperature rooms.
- Mill galvanized drain pan and fan cabinet.
- Coated, corrosion-resistant wire fan guards.
- Insulated drain pan on electric and gas defrost models.
- Drain pan and fan cabinet end panels are hinged for easy access and cleaning.
- Factory-wired fans and defrost controls to convenient terminal strips for field connections.
- Adjustable defrost termination and fan delay thermostat installed with electric defrost.
- Coil constructed of heavy-wall copper tube and rippled full collar aluminum fins.
- Optimized circuiting for HFC and HFO refrigerants.
- Sealed and pressurized from the factory.

Optional Features and Accessories

- Variable Speed EC with brushless permanent magnet motor and panel mounted electronic drive.
- Installed thermostat and controller options for simple Dual Speed or Variable Speed EC fan control.
- Hot gas defrost models available with gas or electric pan heat.
- Installed mechanical or electronic expansion valves.
- Liquid line solenoid valve installed or ship loose.
- Painted white or black housing and drain pans.
- Stainless-steel housing and drain pans in place of galvanized steel.
- Copper fins or coil coating from Electrofin or Heresite.
- Long throw adapters increase air throw to 120 feet.

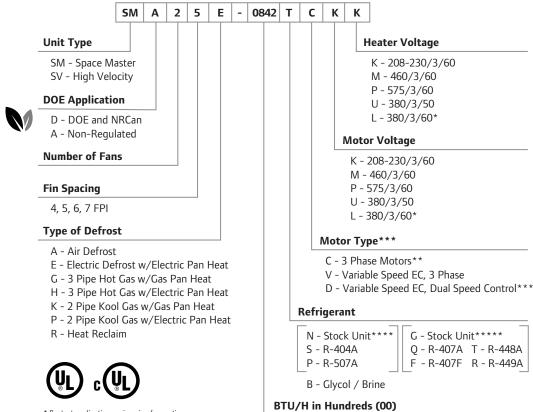
Ordering Information

Specify When Ordering All Models

- Complete model number including refrigerant
- Room temperature
- Evaporating temperature

- Liquid refrigerant temperature
- Optional features
- Optional accessories

Model Key



* Contact application engineering for quoting.

** Type 'C' 3 phase motors for use in non-regulated applications are standard. Inverters are suitable for 3 phase motors with K, M, P, and U voltages.

***** G Stock Units are for glide refrigerants only (consult I/O manual for complete refrigerant listing).



DOE / NRCan -

Indicates evaporator models that have an AWEF rating published which meets the efficiency requirements of the US Department of Energy and Natural Resources Canada regulations. These specific regulations are for evaporators manufactured after July 10th, 2020, applied in refrigerated spaces 3000 square feet or less, and held at 55° F room temperature or colder. Not covered in this regulation are unit coolers using secondary refrigerant like glycol.

Hussmann / Krack will ship DOE / NRCan compliant evaporator coil units for regulated / covered applications to meet and adhere with government labeling requirements. Please note that compliance is at the time of manufacture and responsibility of the OEM.

The DOE / NRCan compliant evaporators will utilize Dual Speed or Variable Speed EC motors. Controls for these options may be factory installed or field supplied.

Both the Dual Speed and Variable Speed EC motors have default prevention programming. In the event of a control loss input (OV), the motors will run at full speed.

^{***} Available in K, M, U, and L motor voltages for **DOE** and **NRCan** applications with Dual Speed or Variable Speed control.

^{****} N Stock Units are for non-glide or glide refrigerants (consult I/O manual for complete refrigerant listing).

Air Defrost High Profile

					AIR DEFROST								
	COOLER	AWEF BY REFRIC	GERANT ar	nd MOTOR*									
	[Q] R-407	OCK UNIT**, 7A, [F] R-407F, 3A, [R] R-449A	[S] F	CK UNIT***, R-404A, R-507A	CAPACITY (BTU/H)	AIR		ERATION CTIONS	REF	DIME	NSIONS	6 (IN)	SHIP
MODEL	{D} ual Speed	{V} ariable Speed	{D} ual Speed	{V} ariable Speed	@ 10° F TD +25° F EVAP	FLOW (CFM)	LIQ	SUCT	CHARGE (LBS)	L	w	н	WGT (LBS)
SM*14A-0314[]{}	N/A	9.00	N/A	9.00	31,400	9,860	N/A	1-3/8"	10	77.0	38.5	40.5	410
SM*16A-0378[]{}	9.00	9.00	N/A	9.00	37,800	8,980	N/A	1-3/8"	10	77.0	38.5	40.5	445
SM*17A-0410[]{}	9.00	9.00	N/A	9.00	41,000	8,550	N/A	1-3/8"	10	77.0	38.5	40.5	465
SM*14A-0403[]{}	N/A	9.00	N/A	9.00	40,300	9,690	N/A	1-5/8"	13	77.0	38.5	40.5	430
SM*16A-0463[]{}	9.00	9.00	N/A	9.00	46,300	8,810	N/A	1-5/8"	13	77.0	38.5	40.5	470
SM*17A-0503[]{}	9.00	9.00	N/A	9.00	50,300	8,390	N/A	1-5/8"	13	77.0	38.5	40.5	490
SM*14A-0469[]{}	9.00	9.00	N/A	9.00	46,900	9,510	N/A	1-5/8"	16	77.0	38.5	40.5	450
SM*16A-0538[]{}	9.00	9.00	9.00	9.00	53,800	8,480	N/A	1-5/8"	16	77.0	38.5	40.5	495
SM*17A-0585[]{}	9.00	9.00	9.00	9.00	58,500	8,100	N/A	1-5/8"	16	77.0	38.5	40.5	515
SM*14A-0526[]{ }	9.00	9.00	N/A	9.00	52,600	9,330	N/A	2-1/8"	19	77.0	38.5	40.5	484
SM*16A-0604[]{}	9.00	9.00	9.00	9.00	60,400	8,400	N/A	2-1/8"	19	77.0	38.5	40.5	530
SM*17A-0657[]{}	9.00	9.00	9.00	9.00	65,700	8,000	N/A	2-1/8"	19	77.0	38.5	40.5	550
SM*24A-0619[]{}	N/A	9.00	N/A	9.00	61,900	19,700	N/A	2-1/8"	18	134.3	38.5	40.5	830
SM*26A-0746[]{}	N/A	9.00	N/A	9.00	74,600	17,900	N/A	2-1/8"	18	134.3	38.5	40.5	885
SM*27A-0811[]{}	N/A	9.00	N/A	9.00	81,100	17,100	N/A	2-1/8"	18	134.3	38.5	40.5	940
SM*24A-0797[]{ }	N/A	9.00	N/A	9.00	79,700	19,380	N/A	2-5/8"	24	134.3	38.5	40.5	836
SM*26A-0915[]{ }	9.00	9.00	N/A	9.00	91,500	17,600	N/A	2-5/8"	24	134.3	38.5	40.5	895
SM*27A-0995[]{}	9.00	9.00	N/A	9.00	99,500	16,800	N/A	2-5/8"	24	134.3	38.5	40.5	950
SM*24A-0882[]{}	N/A	9.00	N/A	9.00	88,200	18,890	N/A	2-5/8"	30	134.3	38.5	40.5	845
SM*26A-1063[]{}	9.00	9.00	N/A	9.00	106,300	16,900	N/A	2-5/8"	30	134.3	38.5	40.5	905
SM*27A-1155[]{}	9.00	9.00	N/A	9.00	115,500	16,100	N/A	2-5/8"	30	134.3	38.5	40.5	960
SM*24A-1038[]{}	9.00	9.00	N/A	9.00	103,800	18,400	N/A	2-5/8"	36	134.3	38.5	40.5	858
SM*26A-1192[]{ }	9.00	9.00	N/A	9.00	119,200	16,800	N/A	2-5/8"	36	134.3	38.5	40.5	915
SM*27A-1296[]{}	9.00	9.00	9.00	9.00	129,600 112.300	15,900	N/A	2-5/8"	36	134.3	38.5	40.5	975
SM*34A-1123[]{}	N/A	9.00	N/A	9.00	,	28,600	N/A	2-5/8"	33	134.3	38.5	51.0	
SM*36A-1289[]{}	N/A	9.00	N/A	9.00	128,900 140,200	24,900	N/A N/A	2-5/8"	33	134.3 134.3	38.5	51.0 51.0	1,070
SM*37A-1402[]{ }	N/A	9.00	N/A	9.00 9.00	124,300	28,000	N/A N/A	2-5/8"	33		38.5		1,090
SM*34A-1243[]{}	N/A 9.00	9.00 9.00	N/A	9.00	149,800	24,600	N/A N/A	2-5/8"	40	134.3	38.5 38.5	51.0	
SM*36A-1498[]{}		9.00	N/A N/A	9.00	162.800	23,700	N/A	2-5/8"	40 40	134.3	38.5	51.0 51.0	1,156 1,175
SM*37A-1628[]{}	9.00 9.00	9.00	N/A N/A	9.00	146,300	27,400	N/A	2-5/8"	40 48	134.3	38.5	51.0	1,173
SM*34A-1463[]{}	9.00	9.00	N/A	9.00	167,800	24,400	N/A	2-5/8"	48	134.3 134.3	38.5	51.0	1,100
SM*36A-1678[]{} SM*37A-1824[]{}	9.00	9.00	N/A N/A	9.00	182,400	23,500	N/A	2-5/8"	48	134.3	38.5	51.0	1,255
SM*44A-1532[]{}	9.00 N/A	9.00	N/A	9.00	153,200	33,900	N/A	2-5/8"	48	173.0	38.5	52.5	1,280
SM*46A-1846[]{}		9.00	N/A	9.00	184,600	33,200	N/A	2-5/8"	42		38.5	52.5	1,430
SM*47A-1920[]{ }	N/A 9.00	9.00	N/A N/A	9.00	192.000	32,930	N/A	2-5/8"	42	173.0 173.0	38.5	52.5	1,455
SM*44A-1829[]{ }	9.00 N/A	9.00	N/A N/A	9.00	182,900	33,400	N/A N/A	2-5/8"	52 52	173.0	38.5	52.5	1,433
SM*46A-2204[]{}	9.00	9.00	N/A N/A	9.00	220,400	32,800	N/A	2-5/8"	52 52	173.0	38.5	52.5	1,540
	9.00	9.00	N/A N/A	9.00	228,100	31,600	N/A N/A	2-5/8"	52 52	173.0	38.5	52.5	1,540
SM*47A-2281[]{ } SM*44A-2015[]{ }	9.00	9.00	N/A	9.00	201,500	33,000	N/A	2-5/8"	62	173.0	38.5	52.5	1,470
SM*46A-2428[]{}	9.00	9.00	N/A N/A	9.00	242,800	32,530	N/A	2-5/8"	62	173.0	38.5	52.5	1,470
SM*47A-2581[]{}	9.00	9.00	9.00	9.00	258,100	31,330	N/A	2-5/8"	62	173.0	38.5	52.5	1,670
3IVI 4/A-2301[]{}	9.00	9.00	9.00	9.00	230,100	31,330	11//	2-0/0	02	173.0	აი.ა	JZ.J	1,070

* For motor code and refrigerant, use "D" when AWEF rating is shown and "A" for non-regulated applications or where AWEF is N/A. Include fan motor heat of 4000 BTU/H per fan for SM and 6600 BTU/H per fan for SV models in room load calculations. De-rate capacity 12% for 50 Hertz operation with 3 phase motors only.

[] Location for the refrigerant letter code. {} 3 phase motor C is standard for non-regulated applications, include "V" for Variable Speed EC control or "D" when Dual Speed control of the variable speed motor will be from a fixed 10 V signal.

** Connsult I/O manual for complete refrigerant listing.

EXAMPLE FULL MODEL:

SMA36A-1498TCK is non-regulated application with R-448A, three phase motors and 208/3/60 power.

Key Point -

Electric Defrost High Profile

								ME	DIUM TEM	PERATURE								
	AWEF	BY RE	FRIGE	RANT,	MOTOR	, and A	APPLIC <i>A</i>	TION										
	[Q] R	-407A,	K UNI , [F] R- , [R] R-	407F,		[S] R	K UNI7 -404A, -507A	***,				DEEDI	GERATION					
	{D} Spe		(V)ar Spe		{D}i		{ V }ari		CAPACITY (BTU/H) @ 10° F TD	CAPACITY (BTU/H) @ 10° F TD	AIR FLOW	1	IECTIONS	REF CHARGE	DIME	NSIONS	(IN)	SHIP
SM MODEL	Freezer	Cooler	Freezer	Cooler	Freezer	Cooler	Freezer	Cooler	-20° F EVAP	+20° F EVAP	(CFM)	LIQ	SUCT	(LBS)	L	w	н	(LBS)
SM*14E-0384[]{}	4.15	N/A	4.15	9.00	N/A	N/A	4.15	9.00	38,400	40,300	9,690	N/A	1-5/8"	13	77.00	38.50	40.50	440
SM*15E-0426[]{}	4.15	9.00	4.15	9.00	N/A	N/A	4.15	9.00	42,600	44,700	6,250	N/A	1-5/8"	13	77.00	38.50	40.50	450
SM*16E-0440[]{}	4.15	9.00	4.15	9.00	N/A	N/A	4.15	9.00	44,400	46,300	8,810	N/A	1-5/8"	13	77.00	38.50	40.50	470
SM*14E-0501[]{}	4.15	9.00	4.15	9.00	N/A	N/A	4.15	9.00	50,100	52,600	9,330	N/A	2-1/8"	19	77.00	38.50	40.50	495
SM*15E-0556[]{}	4.15	9.00	4.15	9.00	N/A	N/A	4.15	9.00	55,600	58,400	8,900	N/A	2-1/8"	19	77.00	38.50	40.50	505
SM*16E-0574[]{}	4.15	9.00	4.15	9.00	N/A	N/A	4.15	9.00	57,400	60,400	8,400	N/A	2-1/8"	19	77.00	38.50	40.50	530
SM*24E-0759[]{}	4.15	N/A	4.15	9.00	N/A	N/A	4.15	9.00	75,900	79,700	19,380	N/A	2-1/8"	24	134.30	38.50	40.50	836
SM*25E-0842[]{}	4.15	9.00	4.15	9.00	N/A	N/A	4.15	9.00	84,200	88,400	18,500	N/A	2-1/8"	24	134.30	38.50	40.50	874
SM*26E-0869[]{}	4.15	9.00	4.15	9.00	N/A	N/A	4.15	9.00	86,900	91,500	17,600	N/A	2-1/8"	24	134.30	38.50	40.50	912
SM*24E-0989[]{}	4.15	9.00	4.15	9.00	N/A	N/A	4.15	9.00	98,900	103,800	18,400	N/A	2-5/8"	36	134.30	38.50	40.50	860
SM*25E-1097[]{}	4.15	9.00	4.15	9.00	N/A	N/A	4.15	9.00	109,700	115,200	17,600	N/A	2-5/8"	36	134.30	38.50	40.50	900
SM*26E-1132[]{}	4.15	9.00	4.15	9.00	N/A	N/A	4.15	9.00	113,200	119,200	16,800	N/A	2-5/8"	36	134.30	38.50	40.50	920
SM*34E-1070[]{}	4.15	N/A	4.15	9.00	N/A	N/A	4.15	9.00	107,000	112,300	28,600	N/A	2-5/8"	33	134.30	38.50	51.00	1,030
SM*35E-1186[]{}	4.15	9.00	4.15	9.00	N/A	N/A	4.15	9.00	118,600	124,500	27,300	N/A	2-5/8"	33	134.30	38.50	51.00	1,050
SM*36E-1225[]{}	4.15	N/A	4.15	9.00	N/A	N/A	4.15	9.00	122,500	128,900	24,900	N/A	2-5/8"	33	134.30	38.50	51.00	1,060
SM*34E-1393[]{}	4.15	9.00	4.15	9.00	N/A	N/A	4.15	9.00	139,300	146,300	27,400	N/A	2-5/8"	48	134.30	38.50	51.00	1,195
SM*35E-1544[]{}	4.15	9.00	4.15	9.00	N/A	N/A	4.15	9.00	154,400	162,100	26,100	N/A	2-5/8"	48	134.30	38.50	51.00	1,215
SM*36E-1594[]{}	4.15	9.00	4.15	9.00	N/A	N/A	4.15	9.00	159,400	167,800	25,800	N/A	2-5/8"	48	134.30	38.50	51.00	1,240
**SM*44E-1465[]{}	4.15	9.00	4.15	9.00	N/A	N/A	4.15	9.00	146,500	167,000	38,130	N/A	(2) 2-1/8"	47	173.00	38.50	52.50	1,370
**SM*45E-1523[]{}	4.15	9.00	4.15	9.00	N/A	N/A	4.15	9.00	152,300	173,600	36,400	N/A	(2) 2-1/8"	47	173.00	38.50	52.50	1,340
**SM*46E-1754[]{}	4.15	N/A	4.15	9.00	N/A	N/A	4.15	9.00	175,400	184,600	33,200	N/A	(2) 2-1/8"	47	173.00	38.50	52.50	1,400
**SM*44E-1769[]{}	4.15	9.00	4.15	9.00	N/A	N/A	4.15	9.00	176,900	201,800	36,530	N/A	(2) 2-1/8"	67	173.00	38.50	52.50	1,469
**SM*45E-1985[]{}	4.15	9.00	4.15	9.00	N/A	N/A	4.15	9.00	198,500	226,300	34,800	N/A	(2) 2-1/8"	67	173.00	38.50	52.50	1,540
**SM*46E-2307[]{}	4.15	9.00	4.15	9.00	N/A	N/A	4.15	9.00	230,700	242,800	32,530	N/A	(2) 2-1/8"	67	173.00	38.50	52.50	1,600

^{*} For motor code and refrigerant, use "D" when AWEF rating is shown and "A" for non-regulated applications or where AWEF is N/A. Include fan motor heat of 4000 BTU/H per fan in room load calculations. De-rate capacity 12% for 50 Hertz operation with 3 phase motors only. Four fan SM/SV models for low temperature requires two expansion valves. [] Location for the refrigerant letter code. {} 3 phase motor C is standard for non-regulated applications, include "V" for Variable Speed EC control or "D" when Dual Speed control of the variable speed motor will be from a fixed 10 V signal.

EXAMPLE FULL MODELS:

SMD36E-1225SVK is DOE / NRCan with R-404A, variable speed motors and 208/3/60 power.

Key Point -

^{**} G Stock Units are for glide refrigerants only (consult I/O manual for complete refrigerant listing).

^{***} N Stock Units are for non-glide or glide refrigerants (consult I/O manual for complete refrigerant listing).

Electric Defrost High Profile

	LOW TEMPERATURE													
	FREEZER	AWEF BY REF	RIGERANT a	nd MOTOR										
	[Q] R-407A	CK UNIT**, , [F] R-407F, , [R] R-449A	[N] STOC [S] R- [P] R		CAPACITY (BTU/H)	CAPACITY (BTU/H)	AIR	REFRIGERATION CONNECTIONS		REF	DIMENSIONS (IN)		S (IN)	SHIP
SV MODEL	{D} ual Speed	{V} ariable Speed	{D} ual Speed	{V} ariable Speed	@ 10° F TD -20° F EVAP	@ 10° F TD +20° F EVAP	FLOW (CFM)	LIQ	SUCT	CHARGE (LBS)	L	w	н	WGT (LBS)
SV*14E-0422[]C	N/A	4.15	N/A	4.15	42,200	-	11,250	N/A	2-1/8"	13	77.00	38.50	40.50	440
SV*15E-0468[]C	N/A	4.15	N/A	4.15	46,800	-	11,125	N/A	2-1/8"	13	77.00	38.50	40.50	450
SV*16E-0664[]C	N/A	4.15	N/A	4.15	66,400	-	11,000	N/A	2-1/8"	13	77.00	38.50	40.50	530
SV*14E-0550[]C	N/A	4.15	N/A	4.15	55,000	-	11,250	N/A	2-1/8"	19	77.00	38.50	40.50	495
SV*15E-0611[]C	N/A	4.15	N/A	4.15	61,100	-	11,125	N/A	2-1/8"	19	77.00	38.50	40.50	505
SV*16E-0684[]C	N/A	4.15	N/A	4.15	68,400	-	11,000	N/A	2-1/8"	19	77.00	38.50	40.50	540
SV*24E-0834[]C	N/A	4.15	N/A	4.15	83,400	-	24,225	N/A	2-1/8"	24	134.30	38.50	40.50	836
SV*25E-0926[]C	N/A	4.15	N/A	4.15	92,600	-	23,125	N/A	2-1/8"	24	134.30	38.50	40.50	874
SV*26E-1005[]C	N/A	4.15	N/A	4.15	100,500	-	22,800	N/A	2-1/8"	24	134.30	38.50	40.50	912
SV*24E-1088[]C	N/A	4.15	N/A	4.15	108,800	-	23,000	N/A	2-1/8"	36	134.30	38.50	40.50	860
SV*25E-1206[]C	N/A	4.15	N/A	4.15	120,600	-	22,000	N/A	2-1/8"	36	134.30	38.50	40.50	900
SV*26E-1311[]C	N/A	4.15	N/A	4.15	131,100	-	21,550	N/A	2-1/8"	36	134.30	38.50	40.50	920
SV*34E-1177[]C	N/A	4.15	N/A	4.15	117,700	-	35,750	N/A	2-5/8"	33	134.30	38.50	51.00	1,030
SV*35E-1304[]C	N/A	4.15	N/A	4.15	130,400	-	34,125	N/A	2-5/8"	33	134.30	38.50	51.00	1,050
SV*36E-1418[]C	N/A	4.15	N/A	4.15	141,800	-	33,400	N/A	2-5/8"	33	134.30	38.50	51.00	1,060
SV*34E-1530[]C	N/A	4.15	N/A	4.15	153,000	-	34,250	N/A	2-5/8"	48	134.30	38.50	51.00	1,195
SV*35E-1698[]C	N/A	4.15	N/A	4.15	169,800	-	32,625	N/A	2-5/8"	48	134.30	38.50	51.00	1,215
SV*36E-1843[]C	N/A	4.15	N/A	4.15	184,300	-	32,000	N/A	2-5/8"	48	134.30	38.50	51.00	1,240
**SV*44E-1699[]C	N/A	4.15	N/A	4.15	169,900	-	47,650	N/A	(2) 2-1/8"	47	173.00	38.50	52.50	1,370
**SV*45E-1883[]C	N/A	4.15	N/A	4.15	188,300	-	45,500	N/A	(2) 2-1/8"	47	173.00	38.50	52.50	1,340
**SV*46E-2047[]C	N/A	4.15	N/A	4.15	204,700	-	44,500	N/A	(2) 2-1/8"	47	173.00	38.50	52.50	1,400
**SV*44E-2052[]C	N/A	4.15	N/A	4.15	205,200	-	45,650	N/A	(2) 2-1/8"	67	173.00	38.50	52.50	1,469
**SV*45E-2274[]C	N/A	4.15	N/A	4.15	227,400	-	43,600	N/A	(2) 2-1/8"	67	173.00	38.50	52.50	1,540
**SV*46E-2472[]C	N/A	4.15	N/A	4.15	247,200	-	42,700	N/A	(2) 2-1/8"	67	173.00	38.50	52.50	1,600

* For motor code and refrigerant, use "D" when AWEF rating is shown and "A" for non-regulated applications or where AWEF is N/A.

SV models are available for use in non-regulated applications. 3 phase motors can be upgraded to Variable Speed EC motors for energy savings.

Include fan motor heat of 6600 BTU/H per fan in room load calculations. De-rate capacity 12% for 50 Hertz operation with 3 phase motors only.

Four fan SM/SV models for low temperature requires two expansion valves.

[] Location for the refrigerant letter code. {} 3 phase motor C is standard for non-regulated applications, include "V" for Variable Speed EC control or "D" when Dual Speed control of the variable speed motor will be from a fixed 10 V signal.

** **G Stock Units** are for glide refrigerants only (consult I/O manual for complete refrigerant listing).

*** N Stock Units are for non-glide or glide refrigerants (consult I/O manual for complete refrigerant listing).

EXAMPLE FULL MODELS:

SVA36E-1418QCK is for non-regulated applications with R-407A, 3 phase motors and 208/3/60 power.

Key Point -

Hot Gas Defrost High Profile

	LOW / MEDIUM TEMPERATURE																	
	AWEF BY REFRIGERANT, MOTOR, and APPLICAT							TION										
	[G] STOCK UNIT**, [Q] R-407A, [F] R-407F, [T] R-448A, [R] R-449A [P] R-507A		CAPACITY	CAPACITY		REFRIG	GERATION											
	(D) Spe		(V)ar		(D) Spe		(V)ari		(BTU/H)	(BTU/H)	AIR		ECTIONS	REF	DIME	NSIONS	(IN)	SHIP
SM MODEL	Freezer	_	Freezer	_	Freezer	Cooler	<u> </u>	Cooler	@ 10° F TD -20° F EVAP	@ 10° F TD +20° F EVAP	FLOW (CFM)	DEFR GAS	SUCT	CHARGE (LBS)	L	w	н	WGT (LBS)
SM*14()-0384[]C	4.15	N/A	4.15	9.00	N/A	N/A	4.15	9.00	38,400	40,300	9,690	1/2"	1-5/8"	13	77.00	38.50	40.50	440
SM*15()-0426[]C	4.15	9.00	4.15	9.00	N/A	N/A	4.15	9.00	42,600	44,700	6,250	1/2"	1-5/8"	13	77.00	38.50	40.50	450
SM*16()-0440[]C	4.15	9.00	4.15	9.00	N/A	N/A	4.15	9.00	44,400	46,300	8,810	1/2"	1-5/8"	13	77.00	38.50	40.50	470
SM*14()-0501[]C	4.15	9.00	4.15	9.00	N/A	N/A	4.15	9.00	50,100	52,600	9,330	7/8"	2-1/8"	19	77.00	38.50	40.50	495
SM*15()-0556[]C	4.15	9.00	4.15	9.00	N/A	N/A	4.15	9.00	55,600	58,400	8,900	7/8"	2-1/8"	19	77.00	38.50	40.50	505
SM*16()-0574[]C	4.15	9.00	4.15	9.00	N/A	N/A	4.15	9.00	57,400	60,400	8,400	7/8"	2-1/8"	19	77.00	38.50	40.50	530
SM*24()-0759[]C	4.15	N/A	4.15	9.00	N/A	N/A	4.15	9.00	75,900	79,700	19,380	7/8"	2-1/8"	24	134.30	38.50	40.50	836
SM*25()-0842[]C	4.15	9.00	4.15	9.00	N/A	N/A	4.15	9.00	84,200	88,400	18,500	7/8"	2-1/8"	24	134.30	38.50	40.50	874
SM*26()-0869[]C	4.15	9.00	4.15	9.00	N/A	N/A	4.15	9.00	86,900	91,500	17,600	7/8"	2-1/8"	24	134.30	38.50	40.50	912
SM*24()-0989[]C	4.15	9.00	4.15	9.00	N/A	N/A	4.15	9.00	98,900	103,800	18,400	7/8"	2-5/8"	36	134.30	38.50	40.50	860
SM*25()-1097[]C	4.15	9.00	4.15	9.00	N/A	N/A	4.15	9.00	109,700	115,200	17,600	7/8"	2-5/8"	36	134.30	38.50	40.50	900
SM*26()-1132[]C	4.15	9.00	4.15	9.00	N/A	N/A	4.15	9.00	113,200	119,200	16,800	7/8"	2-5/8"	36	134.30	38.50	40.50	920
SM*34()-1070[]C	4.15	N/A	4.15	9.00	N/A	N/A	4.15	9.00	107,000	112,300	28,600	7/8"	2-5/8"	33	134.30	38.50	51.00	1,030
SM*35()-1186[]C	4.15	9.00	4.15	9.00	N/A	N/A	4.15	9.00	118,600	124,500	27,300	7/8"	2-5/8"	33	134.30	38.50	51.00	1,050
SM*36()-1225[]C	4.15	N/A	4.15	9.00	N/A	N/A	4.15	9.00	122,500	128,900	24,900	7/8"	2-5/8"	33	134.30	38.50	51.00	1,060
SM*34()-1393[]C	4.15	9.00	4.15	9.00	N/A	N/A	4.15	9.00	139,300	146,300	27,400	1-1/8"	2-5/8"	48	134.30	38.50	51.00	1,195
SM*35()-1544[]C	4.15	9.00	4.15	9.00	N/A	N/A	4.15	9.00	154,400	162,100	26,100	1-1/8"	2-5/8"	48	134.30	38.50	51.00	1,215
SM*36()-1594[]C	4.15	9.00	4.15	9.00	N/A	N/A	4.15	9.00	159,400	167,800	25,800	1-1/8"	2-5/8"	48	134.30	38.50	51.00	1,240
**SM*44()-1465[]C	4.15	9.00	4.15	9.00	N/A	N/A	4.15	9.00	146,500	167,000	38,130	(2) 7/8"	(2) 2-1/8"	47	173.00	38.50	52.50	1,370
**SM*45()-1523[]C	4.15	9.00	4.15	9.00	N/A	N/A	4.15	9.00	152,300	173,600	36,400	(2) 7/8"	(2) 2-1/8"	47	173.00	38.50	52.50	1,340
**SM*46()-1754[]C	4.15	N/A	4.15	9.00	N/A	N/A	4.15	9.00	175,400	184,600	33,200	(2) 7/8"	(2) 2-1/8"	47	173.00	38.50	52.50	1,400
**SM*44()-1769[]C	4.15	9.00	4.15	9.00	N/A	N/A	4.15	9.00	176,900	201,800	36,530	(2) 7/8"	(2) 2-1/8"	67	173.00	38.50	52.50	1,469
**SM*45()-1985[]C	4.15	9.00	4.15	9.00	N/A	N/A	4.15	9.00	198,500	226,300	34,800	(2) 7/8"	(2) 2-1/8"	67	173.00	38.50	52.50	1,540
**SM*46()-2307[]C	4.15	9.00	4.15	9.00	N/A	N/A	4.15	9.00	230,700	242,800	32,530	(2) 7/8"	(2) 2-1/8"	67	173.00	38.50	52.50	1,600

^{*} For motor code and refrigerant, use "D" when AWEF rating is shown and "A" for non-regulated applications or where AWEF is N/A.

EXAMPLE FULL MODEL:

 $\ensuremath{\mathsf{MKD36P\text{-}309QDAA}}$ is for DOE / NRCan application with R-407A,

Dual Speed EC motor and includes the additional letters AA for 208 V single phase power.

Available Gas Defrost Types

- (H) HGE 3 Pipe Hot Gas with Electric Pan Heat. No defrost termination or fan delay.
- (G) HGG 3 Pipe Hot Gas with Gas Pan Heat. No defrost termination or fan delay.
- (P) KGE 2 Pipe Kool Gas with Electric Pan Heat.
- (K) KGG 2 Pipe Kool Gas with Gas Pan Heat.



⁽⁾ Gas defrost type K, H, G, or P. See definition to the right. [] Location for the refrigerant letter code.

^{} Variable Speed EC motor is standard, include "V" for Variable Speed EC control or "D" when Dual Speed control from 10 V signal will be applied.

^{**} G Stock Units are for glide refrigerants only (consult I/O manual for complete refrigerant listing).

^{***} N Stock Units are for non-glide or glide refrigerants (consult I/O manual for complete refrigerant listing).

Fan Motor Data

	MOTOR OPTIONS													
				;	3 PHASE	MOTORS	6				V.	RIABLE	SPEED E	С
SM	208/3/60 380/3/50 380/3/60 460/3/60 575/3/60										208/	3/60	460/3/60	
MODEL	AMPS	WATTS	AMPS	WATTS	AMPS	WATTS	AMPS	WATTS	AMPS	WATTS	AMPS	WATTS	AMPS	WATTS
1 FAN	4.8	1172	2.3	762	2.3	1172	2.4	1172	1.8	1172	5.4	1172	3.0	1172
2 FAN	9.6	2344	4.6	1524	4.6	2344	4.8	2344	3.6	2344	10.8	2344	6.0	2344
3 FAN	14.4	3516	6.9	2285	6.9	3516	7.2	3516	5.4	3516	16.2	3516	9.0	3516
4 FAN	19.2	4688	9.2	3047	9.2	4688	9.6	4688	7.2	4688	21.6	4688	12.0	4688

				;	3 PHASE	MOTORS	;				VARIABLE SPEED EC					
sv	208/3/60 380/3/50			/3/50	380/3/60 460/3/			3/60	575/	3/60	208	/3/60	460/3/60			
MODEL	AMPS	WATTS	AMPS	WATTS	AMPS	WATTS	AMPS	WATTS	AMPS	WATTS	AMPS	WATTS	AMPS	WATTS		
1 FAN	5.4	1935	2.1	1260	2.5	1935	2.5	1935	2.2	1935	5.4	1935	3.0	1935		
2 FAN	10.8	3870	4.2	2520	5.0	3870	7.0	3870	4.4	3870	10.8	3870	6.0	3870		
3 FAN	16.2	5805	6.3	3780	7.5	5805	10.5	5805	6.6	5805	16.2	5805	9.0	5805		
4 FAN	21.6	7740	8.4	5040	10.0	7740	14.0	7740	8.8	7740	21.6	7740	12.0	7740		

Variable Speed EC motors are motor codes "V" and "D" will use 0-10 V speed signal with 0 V or no signal full speed.

Refer to complete Model Key on page 2.

Key Point -

EC motors will operate variable speed with a 0-10 V signal or Dual Speed by providing a 10 V signal for minimum speed operation.

Operation will be the same as a single speed motor without a control signal.

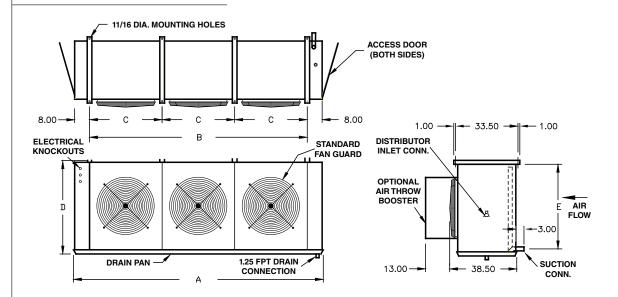
Electric / Hot Gas Defrost Heater Data

	ELECTRIC DEFROST											
				I	ELECTRIC D	EFROST (E)					
		230/	3/60	380/3/	50-60	460/	3/60	575/	3/60			
MODE	L	AMPS	KW	AMPS	KW	AMPS	KW	AMPS	KW			
1 FAN	384, 426, 440, 501, 556, 574 422, 438, 550, 611, 664	34.7	13.8	19.8	13.0	17.3	13.8	13.9	13.8			
2 FAN	759, 842, 869, 989, 1097, 1132 834, 926, 1005, 1088, 1206, 1311	1 @ 42.2 1 @ 21.9	1 @ 16.8 1 @ 8.7	36.6	24.1	32.0	25.5	25.6	25.5			
3 FAN	1070, 1186, 1225, 1177, 1304, 1418 1393, 1544, 1594, 1530, 1698, 1843	1 @ 42.2 1 @ 32.5	1 @ 16.8 1 @ 12.9	43.0	28.3	37.4	29.7	29.9	29.7			
4 FAN	1465, 1523, 1754, 1699, 1883, 2047 1769, 1985, 2307, 2052, 2274, 2472	2 @ 40.7 1 @ 14.3	2 @ 16.2 1 @ 5.7	1 @ 32.8 1 @ 22.3	1 @ 21.6 1 @ 14.7	47.8	38.1	38.3	38.1			

	HOT GAS DEFROST												
		1		I	PAN HEATE	R (H AND P))						
		230/	3/60	380/3/	50-60	460/3	3/60	575/3	3/60				
MODE	L	AMPS	KW	AMPS	KW	AMPS	KW	AMPS	KW				
1 FAN	384, 426, 440, 501, 556, 574	6.4	2.6	2.7	1.8	3.2	2.6	2.6	2.6				
2 FAN	759, 842, 869, 989, 1097, 1132	11.3	4.5	4.6	3.0	5.6	4.5	4.5	4.5				
3 FAN	1070, 1186, 1225, 1393, 1544, 1594	11.3	4.5	4.6	3.0	5.6	4.5	4.5	4.5				
4 FAN	1465, 1523, 1754, 1769, 1985, 2307	14.3	5.7	5.9	3.9	7.2	5.7	5.7	5.7				

Electrical information for electric defrost type **"E"**.
Electrical information for pan heaters on defrost type **"P"** and **"H"**.
Refer to complete Model Key on page 2.

Dimensional Data

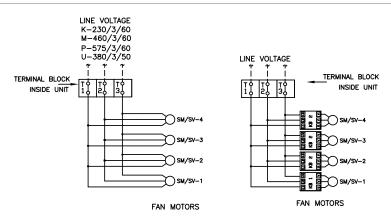


	UNIT DIMENSIONS											
SIZE	A	В	C	D	E							
1 FAN	77.00	60.00	1 @ 60.00	40.50	34.00							
2 FAN	134.25	117.00	2 @ 58.50	40.50	34.00							
3 FAN	134.25	117.00	3 @ 39.00	52.50	46.00							
4 FAN	173.00	156.00	4 @ 39.00	52.50	46.00							

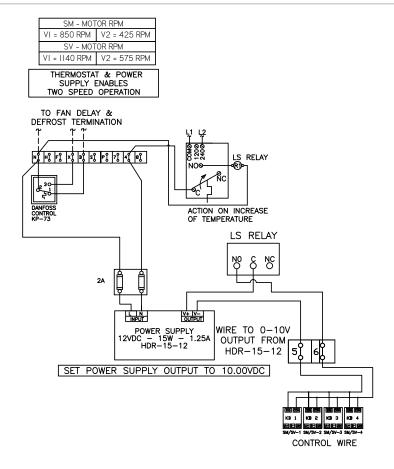
Note: All dimensions in inches.

Wiring Diagrams

3 Phase Motor Wiring - Motor Code C

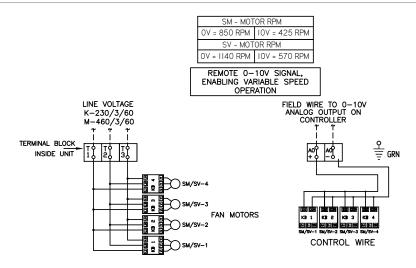


Dual Speed Variable Speed EC Motor Wiring - Motor Code D

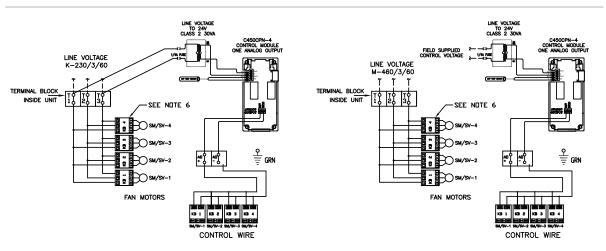


Wiring Diagrams

Variable Speed EC Motor Wiring - Motor Code V

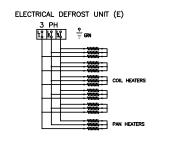


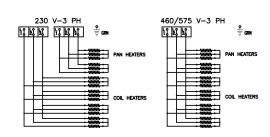
Variable Speed EC Motor Wiring - Motor Code V Electric Defrost with System 450 Control



Wiring Diagrams

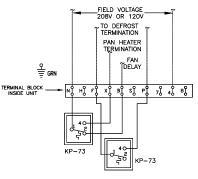
Heater Wiring



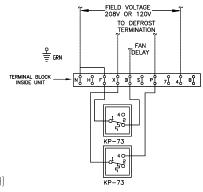


Gas Defrost Setup

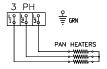





G and K Defrost Control Wiring -Gas Defrost with Gas Drain Pan Heater



3 Pipe Hot Gas Defrost with Electric Defrost Drain Pan (H)







Use your QR reader to reference current document version on www.krack.com.



Krack, a Hussmann Corporation brand

For all customers inquiries, visit www.krack.com or call 800.922.1919.

www.krack.com www.hussmann.com