

VCA Evaporative Condenser

TABLE OF CONTENTS

E68 VCA EVAPORATIVE CONDENSERS

E74 CONSTRUCTION DETAILS

E76 CUSTOM FEATURES & OPTIONS

E130 ENGINEERING DATA

E145 STRUCTURAL SUPPORT

When your application calls for a workhorse, turn to the VCA. From BAC's InterLok™ System to align the coil casing and basin to the pre-assembled platform packages and unrestricted access to the motors, bearings, and fan, the VCA incorporates features which benefit the installer, operator, end-user, and owner. A tonnage range of 87 - 1,433 R-717 tons and compliance with the wind and seismic requirements of the International Building Code gives added peace of mind and makes the VCA the industry leader in the forced draft, axial fan category.













BAC's VCA: The Industry Workhorse

87 to 1,443 R-717 Tons in a Single Unit

Easiest Motor Access Independent Fan Drives

Pre-Assembled Platforms

24' Long Coils for Reduced Piping Shake Table Tested up to S_{DS} of 1.60g









VCA Benefits

Peace of Mind — Flexibility

- Independent fan motors are standard
 - Provide redundancy and options for capacity control
 - For replacement opportunities where existing wiring must remain, the VCA can be supplied with a dual motor option
- Meets wind and seismic requirements of the International Building Code through shake table testing
- ▶ Bearings selected for a minimum L₁₀ life of 94,000 hours
- Premium efficient motors are standard and ready for VFD's now or later

Installation Efficiency

- BAC's InterLok[™] System aligns the coil casing and the basin to expedite rigging
- Pre-assembled platform package reduces installation time (option)
- Single point wiring simplifies field installation (option)

Industrial Grade Construction

- Enhanced longevity with a variety of durable materials of construction (see page E76 for details)
- Fully welded, not bolted, stainless steel basins (option)
- ▶ All coils are fabricated to ASME B31.5 standards

Serviceability


- Two large access doors are standard with every side blow VCA, one included on end blow units
- A hinged, internal partition door is standard
- Entire drive system is located at the base of the unit for easy and unrestricted access to the motors, bearings, and fans
- Extended lubrication lines standard
- A water distribution system that makes service of the nozzles, spray branches and headers possible without the need for tools
- Multiple access options to meet your service and site requirements (all OSHA compliant)



Shake Table Tested VCA



 $\mathsf{BAC's}\ \mathsf{InterLok^{\mathsf{TM}}}\ \mathsf{System}$



Large Access Door for Easy Maintenance



Variety of Access Options

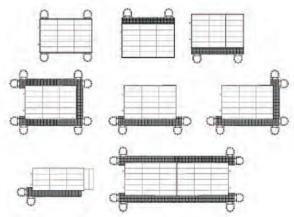
- The VCA has the most access options available in the industry
- Preassembled modular external access packages
- Widest variety of external access packages
 - · Perimeter handrails only
 - Flush platform
 - Offset platform
- Assembled at the manufacturing plant to verify fit
- Eliminates potential for missing parts and reduces installation time
- All BAC platforms are available with safety gates and safety cages and are OSHA compliant



Perimeter Handrails Only

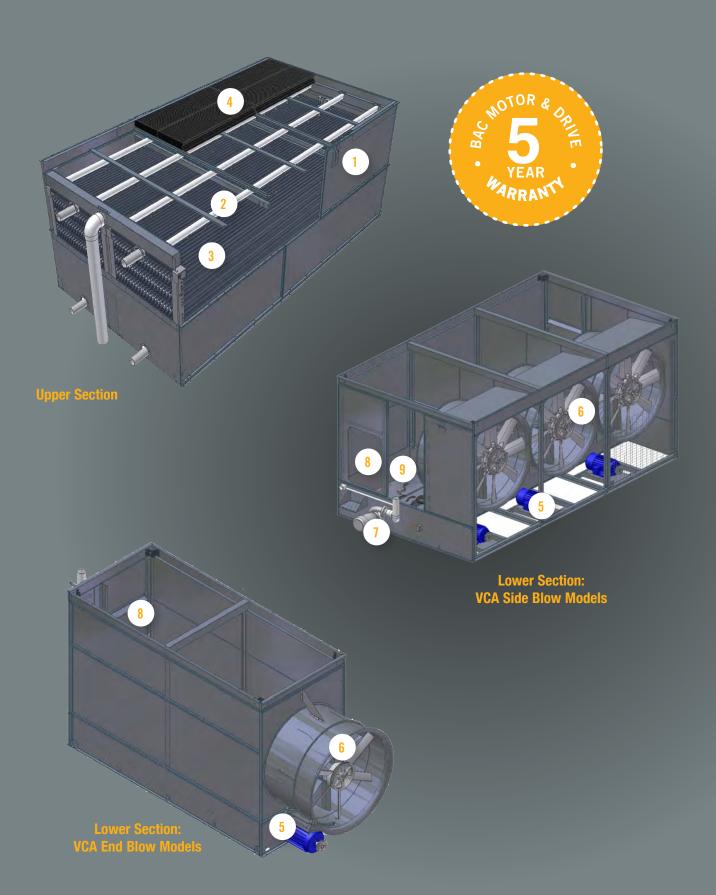


Flush Platform



Access Ladder & Platform Options

VCA Construction Details



Heavy-Duty Construction

▶ G-235 (Z700 metric) mill galvanized steel panels

Water Distribution System

- ▶ Schedule 40 PVC spray branches
- ▶ Large orifice, non-clog, 360 Spray Nozzles
- Nozzle and spray branches grommeted for easy maintenance

3 Coil

- ▶ Continuous serpentine, steel tubing
- ► Hot-dip galvanized after fabrication (HDGAF)
- ► Maximum allowable working pressure is 300 psig (2,068 kPa)
- ▶ Fabricated per ASME B31.5 standards
- ▶ Orders shipping into Canada are supplied with a CRN

Drift Eliminators

- ► Recyclable polyvinyl chloride (PVC)
- ▶ Impervious to rot, decay, and biological attack
- ▶ Flame spread rating of 5 per ASTM E84
- ▶ Assembled in easy to handle sections

Independent Fan Drive System

- ▶ Premium efficient/VFD duty fan motors are standard
- ▶ 5-year motor and drive warranty
- Heavy duty bearings, with minimum L₁₀ 94,000 hours
- Extended lubrication lines
- Premium quality, solid-backed, multi-groove belt

Low Horsepower Axial Fan(s)

Corrosion resistant

Recirculating Spray Water Pump

- ▶ Close coupled, bronze fitted centrifugal pump
- ► Totally enclosed fan cooled (TEFC) motor
- ▶ Bleed line with metering valve installed from pump discharge to overflow

Access Doors

- Interior of unit is easily accessible
- ► Two 30" x 44" access doors are standard on side blow units
- One 30" x 44" access door is standard on end blow units

Strainer (NOT SHOWN)

▶ Anti-vortexing design to prevent air entrainment

VCA

Custom Features & Options

Materials of Construction

Determining the appropriate material of construction for a project depends on several factors, including water quality, climate and environmental conditions, availability of time and manpower for maintenance, unit lifetime requirements, and budget. BAC provides the widest variety of material of construction options in the industry and has the ability to provide a solution to meet all conditions and budgets.

STANDARD CONSTRUCTION

G-235 mill galvanized steel is the heaviest commercially available galvanized steel, universally recognized for its strength and corrosion resistance. To assure long life, G-235 mill galvanized steel panels and structural members are used as the standard material of construction. The standard construction has been seismically verified by shake table testing in an independent laboratory up to an $\rm S_{\rm DS}$ of 1.60g and can withstand wind loads of up to 90 psf, proving its construction is designed for extreme durability. With proper maintenance and water treatment, G-235 galvanized steel will provide an excellent service life under the operating conditions normally encountered in refrigeration and industrial applications.

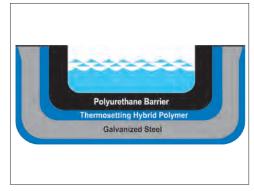


TRIARMOR® CORROSION PROTECTION SYSTEM (OPTION)

The TriArmor® Corrosion Protection System consists of heavy gauge G-235 mill galvanized steel panels fully encapsulated by a thermosetting hybrid polymer and further protected by a polyurethane barrier applied to all submerged surfaces of the cold water basin. The triple layers of protection form a completely seamless cold water basin for the most leak resistant and durable basin in the industry. Other components within the basin, such as the strainer and submerged structural supports, will be constructed of stainless steel. The TriArmor® Corrosion Protection System was specifically designed for evaporative cooling applications and released in 2006 after a decade of extensive R&D and field testing. To date, there are thousands of successful installations in North America. Every basin is leak tested at the factory and warranted against leaks and corrosion for 5 years.



Standard Construction Installation



TriArmor® Corrosion Protection System Triple Layer Protection of the Basin



Application of TriArmor® Corrosion Protection System



► EVERTOUGH™ CONSTRUCTION (OPTION)

EVERTOUGH™ Construction combines the most corrosion resistant materials to provide the best value in corrosion protection for most water chemistries. EVERTOUGH™ Construction is backed by a comprehensive 5-year warranty which covers ALL components from the fan to the cold water basin, from louver to louver, including the motor (excluding the coil).

Specifically, the following materials are used in EVERTOUGH™ Construction:

- The basin is constructed with the TriArmor® Corrosion
 Protection System. The basin is leak tested at the factory and warranted against leaks and corrosion for 5 years.
- Designated steel components above the basin are constructed of heavy-gauge G-235 mill galvanized steel and further protected with a thermosetting hybrid polymer.
- The distribution system is non-corrosive Schedule 40 PVC.
- Other components within the basin, such as the strainer and submerged structural supports, will be constructed of stainless steel.



A thermosetting hybrid polymer, used to extend equipment life, is applied to select G-235 mill galvanized steel components of the unit. The polymerized coating is baked onto the G-235 mill galvanized steel and creates a barrier to the already corrosion resistant galvanized steel. The thermosetting hybrid polymer has been tested to withstand 6,000 hours in a 5% salt spray without blistering, chipping, or losing adhesion.

► STAINLESS STEEL (OPTION)

Several stainless steel material of construction options are available.

• WELDED STAINLESS STEEL BASIN

All steel panels and structural members of the basin are constructed from stainless steel. Seams between panels inside the basin are welded, providing an advantage over bolted stainless steel basins for minimizing susceptibility to leaks at basin seams. The basin is leak tested at the factory and welded seams are provided with a 5-year, leak-proof warranty.

• ALL STAINLESS STEEL CONSTRUCTION

Steel panels and structural elements are constructed of stainless steel. Seams between panels inside the basin are welded. The basin is leak tested at the factory and welded seams are provided with a 5-year leak-proof warranty.



EVERTOUGH™ Construction Installation



Welded Stainless Steel Basin

VCA Custom Features & Options

> Coil Configurations

BAC offers a large selection of coil configuration options to fulfill any thermal and pressure drop requirements.

STANDARD SERPENTINE COIL

The standard cooling coil is constructed of continuous lengths of all prime surface steel. The coil is hot-dip galvanized after fabrication (HDGAF) to apply a thick, zinc corrosion barrier over the entire exterior surface of the coil. The coil is designed for low pressure drop with sloping tubes for free drainage of fluid. Each coil has a maximum allowable working pressure of 300 psig (2,068 kPa) and is fabricated per ASME B31.5 standards to ensure the highest quality and integrity.

STAINLESS STEEL COIL (OPTION)

Coils are available in stainless steel for specialized applications. The coil is designed for low pressure drop with sloping tubes for free drainage of fluid. Each coil has a maximum allowable working pressure of 300 psig (2,068 kPa) and is fabricated per ASME B31.5 standards to ensure the highest quality and integrity.



BAC offers coils that are certified in accordance with the ASME Boiler and Pressure Vessel Code, Section VIII, Division I. ASME U designated coils are available for projects requiring ASME certified pressure vessels and involve 3rd party inspection and certification. Standard ASME U designated coils are rated at 340 psig (2,344 kPa) maximum allowable working pressure, and they are pneumatically tested at 375 psig (2,586 kPa).



Standard Serpentine Coil



Standard Serpentine Coil



NOTE: A Canadian Registration number (CRN) is required for all pressure vessels over 15 psig entering Canada. The CRN identifies that he design of a boiler, or fitting has been accepted and registered for use in Canada. CRN is available for all standard coil configurations shipping into Canada.



EXTENDED SURFACE COIL (OPTION)

Coils are available with up to all rows finned at 5 fins per inch for seasonal wet/dry operation. The fins increase the surface area of the coil, therefore increasing the condensing capability. The coil is hot-dip galvanized after fabrication (HDGAF) to apply a thick, zinc corrosion barrier over the entire exterior surface of the coil and fins. BAC coils are designed for low pressure drops and to be completely drainable with sloping tubes for free drainage of fluid. Each coil has a maximum allowable working pressure of 300 psig (2,068 kPa) and is fabricated per ASME B31.5 standards to ensure the highest quality and integrity.

MULTIPLE CIRCUIT COILS/AUXILIARY COOLING CIRCUIT (OPTION)

Split coil configurations are available to allow separate process fluid or refrigerant loops through the same unit. Separate loops may be needed for multiple applications requiring different temperature processes or multiple types of process fluids or refrigerants. Multiple refrigerant circuit coils are generally required on halocarbon refrigerant systems, where it is common practice to maintain individual compressor systems. The quantity of circuits, capacity per circuit, and desired connection size and type should be specified when requesting this option.

▶ SUBCOOLING COILS (OPTION)

Subcooling coils are available for those halocarbon refrigerant installations where subcooled refrigerant is specified, or where the pressure drop or a vertical rise in the liquid line is great enough to cause excessive flashing. Standard subcooling coil sections provide approximately 10°F (5.6°C) of subcooling at standard conditions. Subcooling sections are approximately 7" high and are mounted between the coil and basin sections. Coils are hot-dip galvanized after fabrication and have a maximum allowable working pressure of 300 psig (2,068 kPa).

► COPPER SWEAT FITTINGS (OPTION)

Factory installed copper sweat fittings are available to simplify field piping.



Extended Surface Coil



Multiple Circuit Coil



Copper Sweat Fitting

VCA Custom Features & Options

> Drive System Options

The fan drive system provides the cooling air necessary to reject unwanted heat from the system to the atmosphere. All BAC drive systems use premium efficient cooling tower duty motors and include BAC's comprehensive 5-year motor and drive warranty. Cooling tower duty motors are specially designed for use in evaporative condenser applications and have permanently lubricated bearings, drastically decreasing the maintenance requirement of the motor. BAC belt drive systems are the most durable and maintenance friendly drive systems on the market, including single nut adjustment for belt tensioning to make belt tensioning simple.



INDEPENDENT FAN DRIVES

Independent fan motors are standard on every VCA model providing redundancy and options for capacity control. The fans, motors, and drive system of the VCA are located outside the discharge air stream of the unit, protecting them from moisture, condensation, and icing while facilitating maintenance. The fan drive system consists of a specially designed belts, taper lock sheaves, minimum $L_{\rm 10}$ bearing life of 94,000 hours and dedicated premium efficient cooling tower duty motor to provide maximum performance. Extended lubrication lines are standard for lubrication of the fan shaft bearings.



Independent Fan Drives



VIBRATION CUTOUT SWITCH (OPTION)

A factory mounted vibration cutout switch is available to effectively protect against rotating equipment failure. BAC can provide either a mechanical or solid-state electronic vibration cutout switch in a NEMA 4 enclosure to ensure reliable protection. Additional contacts can be provided on either switch type to activate an alarm. Remote reset capability is also available on either switch type.



Vibration Cutout Switch



Basin

The spray water collects in the basin which is pumped back over the condensing coil. The hygienic basin is sloped toward the pump suction. During operation, this design eliminates any stagnant water zones, which are susceptible to biological growth.

STANDARD MECHANICAL WATER LEVEL CONTROL

Mechanical make-up valves must operate continuously in the moist and turbulent environment existing within evaporative cooling equipment. Due to this environment, the operation of the valve must be simple, and the valve must be durable. BAC's high quality mechanical water level control assembly is standard with all units, and has been specially designed to provide the most reliable operation while being easy to maintain. This accessory is omitted for remote sump applications.



Mechanical Water Level Control

▶ ELECTRIC WATER LEVEL CONTROL (OPTION)

BAC's Electric Water Level Control (EWLC) is a state-of-the-art, conductivity actuated, probe type liquid level control. The hermetically sealed EWLC is engineered and manufactured specifically for use in evaporative cooling systems and is equipped with an error code LED to indicate status, including when the water and/or probes are dirty. The EWLC option replaces the standard mechanical make-up valve, and includes a slow closing, solenoid activated valve in the make-up water line to minimize water hammer. EWLC is recommended when more precise water level control is required and in areas that experience sub-freezing conditions.



BASIN SWEEPER PIPING (OPTION)

Basin sweeper piping is an effective method of reducing sediment that may collect in the basin of the unit. A complete piping system, including nozzles, is provided in the basin to connect to side stream filtration equipment (provided by others). For more information on filtration systems, consult "Filtration Guide" found on page J241.



Electric Water Level Control

VCA Custom Features & Options

BASIN HEATERS (OPTION)

Evaporative cooling equipment exposed to below freezing ambient temperatures require protection to prevent freezing of the water in the basin when the unit is idle. Factory-installed electric immersion heaters, which maintain 40°F (4.4°C) water temperature, are a simple and inexpensive way of providing such protection.

HEATER KW DATA

	0°F (-17.8°C) Ambient Heaters		-20°F (-28.9°C) Ambient Heaters	
Model Number	Number of Heaters	kW per Heater	Number of Heaters	kW per Heater
VCA-122A to VCA-191A	1	6	1	8
VCA-174A to VCA-259A	1	8	1	10
VCA-261A to VCA-322A	1	8	1	12
VCA-323A to VCA-466A	1	12	1	18
VCA-300A to VCA-512A	1	8	1	10
VCA-460A to VCA-779A	1	12	1	15
VCA-662A to VCA-1024A	2	8	2	10
VCA-S700 to VCA-S884A	2	8	2	10
VCA-920A to VCA-1558A	2	12	2	15
VCA-302A to VCA-661A	1	10	1	15
VCA-526A to VCA-1010A	1	15	1	18
VCA-605A to VCA-1321A	2	10	4	20
VCA-S870A to VCA-S1204A	2	10	2	15
VCA-930A to VCA-2019AA	2	15	2	18



Basin Heater



NOTE: This table is based on 460V/3 phase/60 Hz power.

LOW AND HIGH LEVEL ALARMS (OPTION)

Low and high level alarm float switches are available to provide added control to your equipment operation. Level alarms can alert operators to an abnormal operating condition to ensure the highest system efficiency with minimal water usage.



Water Distribution System

STANDARD SPRAY WATER PUMP

The VCA water distribution system comes standard with an integral spray water pump sized to distribute the recirculating water over the coil, maximizing capacity. The patented BAC 360 Spray Nozzles are non-clog, ensure even flow over the coil area, and are simple to remove for maintenance.

► REDUNDANT PUMPS (OPTION)

An optional secondary spray pump is available. This pump can be switched easily and maintained while the unit remains in operation.

Shipping and Rigging

BAC units are factory-assembled to ensure uniform quality with minimum field assembly. Each unit has been designed with rigging and assembly in mind and includes features to minimize the number of tools required and installation time.



Spray Water Distribution System



INTERLOK™ SYSTEM

The coil section self aligns with the basin section. This feature significantly reduces the time required to rig the VCA.

KNOCKDOWN UNITS (OPTION)

Knockdown units are available for jobs where access to the evaporative condenser location is limited by elevators, doorways, or similar obstacles, where lifting methods impose very strict weight limits, or where the shipping cost of a fully assembled condenser is excessive. All materials of construction and design features are the same as those of a factory assembled unit. Welded stainless steel basins and TriArmor® Corrosion Protection System basins are excluded due to the need for in-plant assembly.



InterLok™ System

VCA

Custom Features & Options

> Air Intake Options

In an evaporative condenser, airborne debris can be trapped in the water through the unit's air intake. The VCA has several options for air intake accessories that prevent debris from entering the system and maintain even unobstructed flow through the unit. Reducing the amount of debris that enters the unit lowers maintenance requirements and helps to maintain thermal efficiency.

AIR INTAKE SCREENS

Standard 1" x 1" wire mesh screen is factory-installed over the air intake to prevent debris from entering the unit

► SOLID BOTTOM PANELS (OPTION)

Factory-installed bottom panels are required when intake air is ducted to the unit.

Access Options

BAC's evaporative equipment is designed to be easily maintained for sustaining capacity over a longer life. All access options are meet OSHA requirements to ensure personnel safety and code compliance.

OVERSIZED ACCESS DOOR(S)

Oversized access door(s) are standard on the VCA. Each measures 30" x 44" and a step for easier access is provided for each door.



PRE-ASSEMBLED EXTERNAL PLATFORM, LADDER, AND SAFETY CAGE (OPTION)

Every external platform module is pre-assembled at the factory to ensure that every component will fit and function exactly as described. The platform will attach quickly in the field with minimal fasteners. Platforms can be added at the time of order or as an aftermarket item. All components are designed to meet OSHA requirements. Platforms, ladders, and safety cages can be added at the time of order or as an aftermarket item.



Air Intake Screen



Oversized Access Door



Pre-Assembled External Platform